# **Energy Poverty**

## Conference 2024

DATE
6<sup>th</sup> November 2024
VENUE
ESRI, Whitaker Square, Sir John Rogerson's
Quay,
Dublin 2



# Shedding Light on Energy Poverty

**Andrés Estévez & Miguel Tovar** 

ENERGY POVERTY CONFERENCE 6<sup>th</sup> November 2024



#### This investigation

- Analysis of common —and complementary measures of energy poverty.
- Proposal of new indicators to measure and monitor energy poverty.
- Estimation across time and heterogeneity across groups
- Comparative analysis –advantages and limitations.



#### Context

Latest EU level discussion on energy poverty indicators.

(Directorate-general for Employment, Social Affairs & Inclusion, 2024)

- Data sources: SILC and HBS
- Four main indicators: IAAW, AUB, M/2, and 2M.
- > Strengths, weaknesses and trade-offs: frequency, reliability, robustness.
- > Overlaps between EPI's: little overlap by pairs, and no further overlap.
- > Breakdown of EPI's: big overlap with income poverty.
- Conclusion: composite, and self-reported IAAW and AUB preferred
- Our current work addresses this issue and takes several steps forward.



#### **ENERGY POVERTY INDCATORS AND SOURCES OF CALCULATIONS AND ESTIMATIONS**

### **Analysis**

- Multiple sources data:
  - > HBS
  - > SILC
  - > BER-SILC
  - Energy Prices (SEAI)
  - Meteorological data (JRC)
- Calculated, estimated and analyzed:
  - ➤ 10 energy poverty indicators
  - 2 proposal for future work
  - > 14 complementary indicators

	HBS	SILC	BER-SILC
HSEEI			
LSEEI			
HAEE			
LAEE			
IAAW			
AEB			
LIHC			
LEE			
LILEE			
EPG			
MIS			
MES			

	HBS	SILC	BER-SILC
Gross Income			
Disposable Income			
Percentage of income spent on energy			
Share of population in income poverty			
Share of population renting a home			
Low energy efficiency			
Physical condition of homes			
Housing costs			
Transport costs			
Energy costs			
Energy consumption			
Energy efficiency			
Energy prices			
Exposure to extreme temperature days			

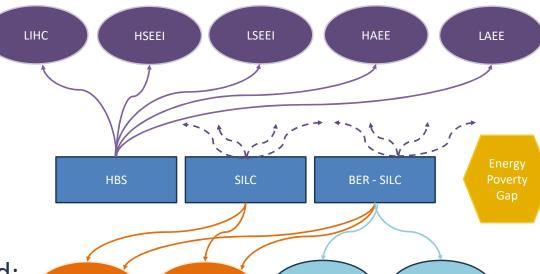


Calculated

Estimated

#### **Analysis**

- Multiple sources data:
  - > HBS
  - > SILC
  - ➢ BER-SILC
  - Energy Prices (SEAI)
  - Meteorological data (JRC)
- Calculated, estimated and analyzed:
  - ➤ 10 energy poverty indicators
  - 2 proposal for future work
  - ➤ 14 complementary indicators



**ENERGY POVERTY INDCATORS AND SOURCES OF CALCULATIONS AND ESTIMATIONS** 

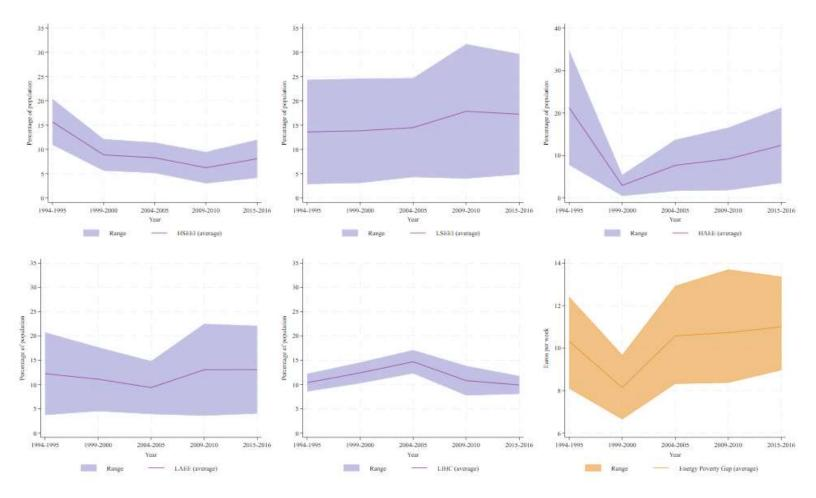
COMPLEMENTARY MEASURES (14)

IAAW

IAAW

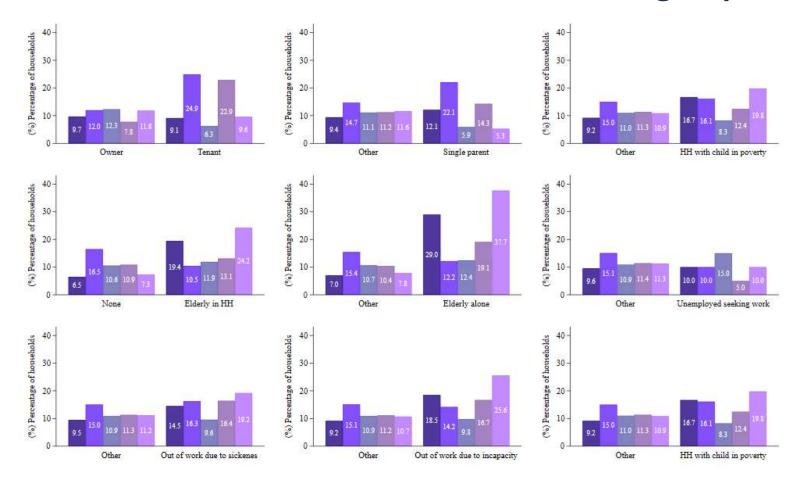


### **HBS** – Expenditure Based Indicators' Trends



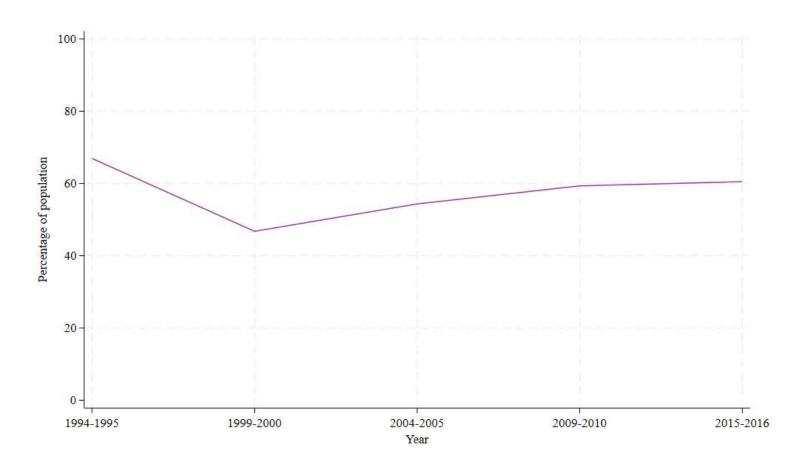


### **HBS** – Mean of indicators across vulnerable groups



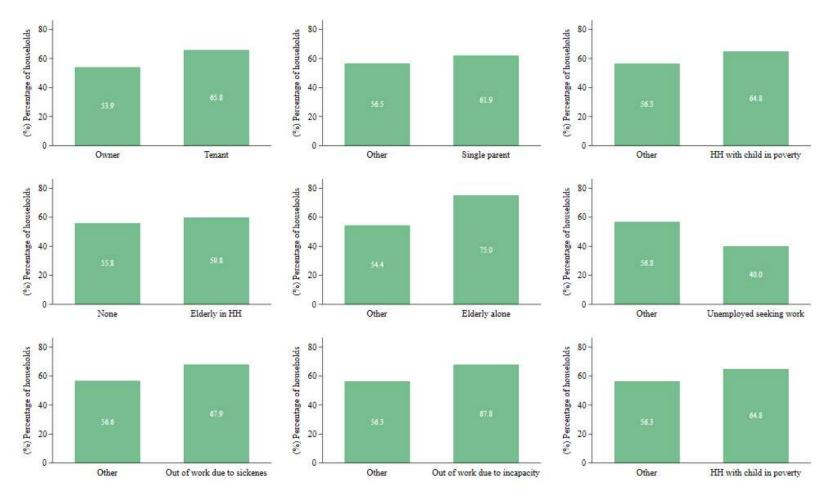


### **HBS** – Composite Indicator





#### **HBS** – Composite indicator across vulnerable groups





#### **HBS** – Latent class analysis (preliminary results)

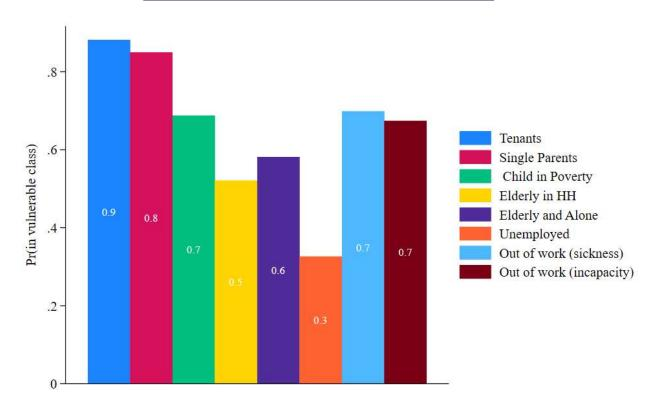
#### **ESTIMATION OF LATENT CLASS POSTERIOR PROBABILITIES**

	Class 1		Class 2
Energy poverty compostite indicator	0.5771308	(0.0039)	0.5542046 (0.0047)
Income poverty	0.258191	(0.0034)	0.2010287 (0.0037)
Rural area	0.0945977	(0.0042)	0.7386271 (0.0058)
Old building	0.7278837	(0.0035)	0.7564677 (0.0041)
Tenant status	0.359627	(0.0041)	0.0681804 (0.0028)
Detached housing	0.0440065	(0.0047)	0.9987583 (0.0076)



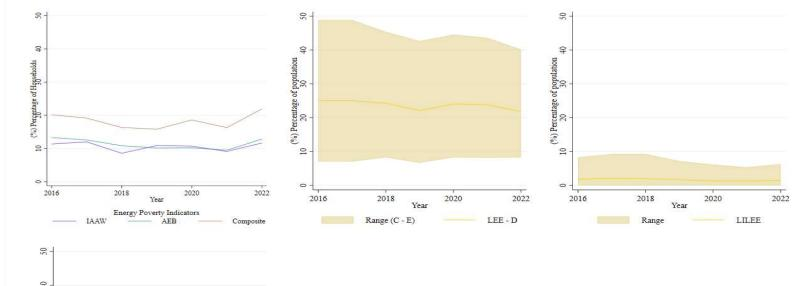
#### **HBS** – Latent class analysis (preliminary results)

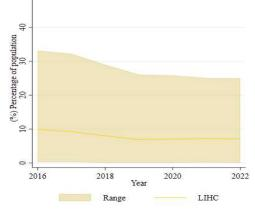
#### **ESTIMATED PROBABILITIES OF BEING IN VULNERABLE CLASS**





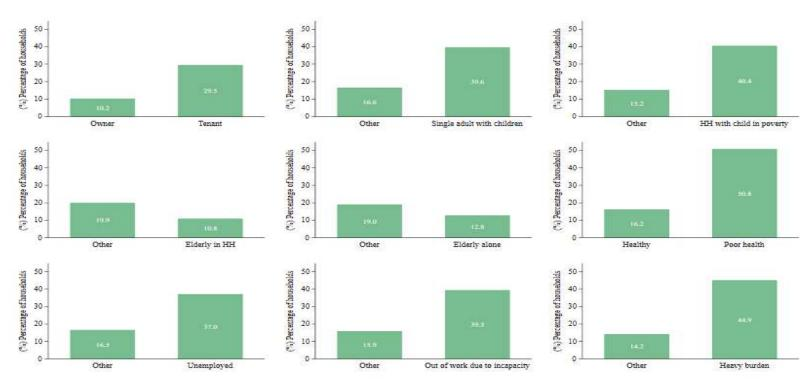
#### **BER-SILC** — Indicators' Trends







#### **BER-SILC** – Composite indicator across vulnerable groups





### **BER-SILC** – Latent class analysis (preliminary results)

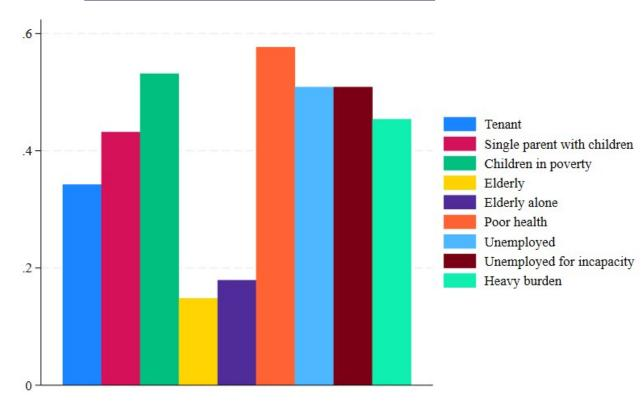
#### **ESTIMATION OF LATENT CLASS POSTERIOR PROBABILITIES**

55	Class 1		Class 2	
Energy poverty compostite indicator	0.038	(0.005)	0.670	(0.027)
Income poverty	0.113	(0.005)	0.429	(0.018)
NDI	0.032	(0.008)	0.880	(0.026)
Rural	0.128	(0.004)	0.079	(0.008)
EPR - E	0.110	(0.004)	0.129	(0.010)
EPR - F	0.042	(0.003)	0.043	(0.006)
EPR - G	0.032	-0.002	0.059	-0.007



#### **BER-SILC** – Latent class analysis (preliminary results)

#### **ESTIMATED PROBABILITIES OF BEING IN VULNERABLE CLASS**





## Q&A

Andrés Estévez andres.estevez@esri.ie

Miguel Tovar miguel.angeltovar@esri.ie





in Economic and Social Research Institute (ESRI)

**Economic and Social Research Institute (ESRI)** 

**©ESRIDublin** 

